Emirates Islamic Money Market Fund







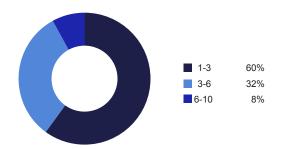
Details	
Manager	Emirates NBD Fund Managers (Jersey) Ltd
Investment Manager	Emirates NBD Asset Management Ltd regulated by the Dubai Financial Services Authority
Lead Manager	Bindu Stephen
Domicile	Jersey, Channel Islands
Fund Launch Date	14 April 2010
Current Fund Size	USD 536.45 million
Dealing Frequency	Daily

Life Company Codes

Utmost	EMGE		
Hansard	MC135 / MC1352		
Quilter International	97912 (USD)		
Oman Insurance Company	H88		
Salama	JE00B5T1J560		
Zurich	3JUSD (Singles) 3LUSD (Regulars)		

Key Metrics*	
Gross Yield	5.03%
Weighted Average Maturity	84 days

Months to Maturity*



^{*} Source: Emirates NBD Asset Management analysis as at 29th August 2024. All Shari'a compliant products and services are approved by the Shari'a Supervisory Board of Emirates NBD Asset Management Limited.

Contact Details

Email: assetmanagement@emiratesnbd.com

Tel: +971 4 370 0022

Website: www.emiratesnbd.com/en/asset-management/

Investment Objective

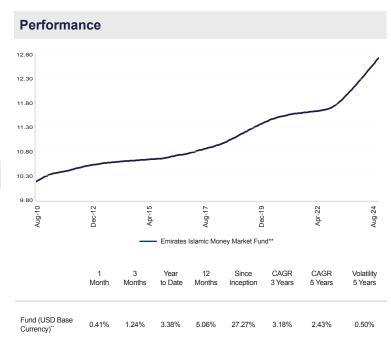
The fund is a Shari'a compliant investment that aims to achieve a higher profit return than traditional Shari'a compliant bank deposits. The fund will primarily invest in a diversified portfolio of Shari'a compliant money market instruments such as Murabaha and Wakala, including collectives investing in such instruments. Assets will be diversified across a range of durations and liquidity terms in order to maximise potential for higher profit without unduly increasing volatility or impeding regular liquidity.

The fund is a sub fund of Emirates Funds Limited, a Shari'a compliant investment company registered with limited liability in Jersey, the Channel Islands. The fund will adhere to Shari'a law as advised by the Fatwa and Shari'a Supervision Board of Emirates NBD Asset Management Limited.

Team

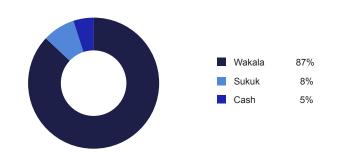
With one of the longest track records in the MENA region, Emirates NBD Asset Management operates as an independent asset manager based in the DIFC and backed by Emirates NBD Bank PJSC, one of the largest financial service groups in the UAE.

The Fund is managed by Bindu Stephen and assisted by Praveen Prasanthan who have over seventeen years of combined experience at Emirates NBD Asset Management. The Head of Fixed Income, Angad Rajpal has been in the industry for more than seventeen years and is assisted by a team that includes three CFA Charter Holders who provide in-depth counterparty and company analysis, as well as a dedicated risk management function. The risk management function reports independently to the Investment Committee which provides investment oversight.



^{**} Emirates NBD Asset Management, I Share Class, bid to bid, terms with net income reinvested

Asset Allocation*



Emirates Islamic Money Market Fund

Fact Sheet August 2024





Monthly Performance Data January February March April May July August September October November December 2010 0.05% 0.25% 0.24% 0.25% 0.25% 0.25% 0.26% 0.24% 0.24% 2.05% 2011 0.25% 0.20% 0.20% 0.14% 0.15% 0.10% 0.08% 0.07% 0.07% 0.05% 0.08% 0.10% 1.49% 2012 0.10% 0 11% 0.12% 0.11% 0.10% 0 11% 0.10% 0.09% 0.08% 0.08% 0.08% 0.08% 1 16% 0.04% 0.04% 0.64% 0.08% 0.06% 0.02% 0.02% 0.04% 2013 0.08% 0.07% 0.05% 0.04% 0.02% 2014 0.04% 0.04% 0.04% 0.03% 0.02% 0.03% 0.02% 0.02% 0.02% 0.02% 0.03% 0.05% 0.37% 2015 0.04% 0.03% 0.03% 0.02% 0.02% 0.03% 0.04% 0.06% 0.04% 0.02% 0.02% 0.08% 0.45% 2016 0.07% 0.07% 0.12% 0.07% 0.09% 0.08% 0.08% 0.04% 0.04% 0.09% 0.09% 0.10% 0.96% 0.12% 0.11% 0.13% 0.11% 0.12% 0.11% 0.08% 0.12% 0.12% 2017 0.10% 0.11% 0.10% 1.32% 2018 0.14% 0.12% 0.12% 0.15% 0.17% 0.17% 0.24% 0.18% 0.20% 0.21% 0.20% 0.21% 2 14% 2019 0.22% 0.19% 0.18% 0.16% 0.24% 0.19% 0.21% 0.20% 0.20% 0.16% 0.19% 0.16% 2.35% 2020 0.20% 0.15% 0.15% 0.14% 0.14% 0.12% 0.10% 0.12% 0.09% 0.05% 0.09% 0.12% 1 49% 0.07% 0.05% 0.04% 0.04% 0.05% 0.05% 0.58% 2022 0.05% 0.03% 0.04% 0.06% 0.07% 0.07% 0.09% 0.15% 0.17% 0.16% 0.25% 0.26% 1.40% 2023 0.36% 0.32% 0.35% 0.37% 0.38% 0.37% 0.38% 0.40% 0.37% 0.41% 0.44% 0.39% 4.63% 2024 0.45% 0.40% 0.43% 0.40% 0.42% 0.37% 0.45% 0.41% 3.38%

Fund Codes and Fees							
NAV / Share (30.08.2024) [^]	Annual Management Fee	Entry Charge	ISIN	Bloomberg Code			
12.2319	0.50%	Up to 1%	JE00B5T1J560	EMISMMA JY			
10.4040	0.50%	Up to 1%	JE00B5WFSQ97	EMIMMAG JY			
10.0857	0.50%	Up to 1%	JE00B604LZ51	EMIMMAE JY			
-	0.50%	Up to 1%	JE00B6TPKF25	EMIMMAS JY			
10.9948	0.50%	Up to 1%	JE00B5KXN372	EMISMME JY			
-	0.50%	Up to 1%	JE00B5L0G160	EMISMMS JY			
12.7267	0.25%	Up to 1%	JE00B5VNNC57	EMISMMI JY			
10.0011	0.25%	Up to 1%	JE00BMHLV395	EMIMUDI JY			
-	0.25%	Up to 1%	JE00B5SWDL45	EMIMMIG JY			
-	0.25%	Up to 1%	JE00B6TPR287	EMIMMIE JY			
12.4980	0.25%	Up to 1%	JE00B5W2ZM52	EISMMEI JY			
10.0011	0.25%	Up to 1%	JE00BMHLV403	EMIMFEI JY			
-	0.25%	Up to 1%	JE00B5W41P64	EMISMMG JY			
10.5791	1.43%	-	JE00BK6JPT49	EIMDEWS JY			
	NAV / Share (30.08.2024)^ 12.2319 10.4040 10.0857 - 10.9948 - 12.7267 10.0011 - 12.4980 10.0011 -	NAV / Share (30.08.2024)° Management Fee 12.2319 0.50% 10.4040 0.50% 10.0857 0.50% - 0.50% 10.9948 0.50% - 0.50% 12.7267 0.25% 10.0011 0.25% - 0.25% 12.4980 0.25% 10.0011 0.25% - 0.25% 10.0011 0.25% - 0.25% 10.0011 0.25%	NAV / Share (30.08.2024)° Annual Management Fee Entry Charge 12.2319 0.50% Up to 1% 10.4040 0.50% Up to 1% 10.0857 0.50% Up to 1% - 0.50% Up to 1% 10.9948 0.50% Up to 1% - 0.50% Up to 1% 12.7267 0.25% Up to 1% 10.0011 0.25% Up to 1% - 0.25% Up to 1% 12.4980 0.25% Up to 1% 10.0011 0.25% Up to 1% 10.0011 0.25% Up to 1%	NAV / Share (30.08.2024)` Annual Management Fee Entry Charge ISIN 12.2319 0.50% Up to 1% JE00B5T1J560 10.4040 0.50% Up to 1% JE00B5WFSQ97 10.0857 0.50% Up to 1% JE00B604LZ51 - 0.50% Up to 1% JE00B6TPKF25 10.9948 0.50% Up to 1% JE00B5KXN372 - 0.50% Up to 1% JE00B5LOG160 12.7267 0.25% Up to 1% JE00B5VNNC57 10.0011 0.25% Up to 1% JE00BMHLV395 - 0.25% Up to 1% JE00B6TPR287 12.4980 0.25% Up to 1% JE00B5W2ZM52 10.0011 0.25% Up to 1% JE00BMHLV403 - 0.25% Up to 1% JE00BMHLV403			

[^] Pricing date as at 29.08.2024

Emirates NBD Fund Managers (Jersey) Limited, Emirates Funds Limited, Emirates Portfolio Management PCC and all their underlying sub funds, domiciled in Jersey, are regulated by the Jersey Financial Services Commission.

The information and opinions expressed herein are made in good faith and are based on sources believed to be reliable but no representation or warranty, express or implied, is made as to their accuracy, completeness or correctness. These opinions are not intended to serve as authoritative investment advice and should not be used in substitution for the exercise of own judgment. This information, including may expression of opinion, has been obtained from or is based upon sources believed to be reliable, and is believed to be fair and not misleading. Any opinion not on estimate contained in his material is subject to change without notice. Neither Emirates NBD and Management Limited ("Emirates NBD AMA") together "Emirates NBD and Management Limited ("Emirates NBD AMA") together "Emirates NBD and State NBD, and Emirates NBD and State NBD, and Emirates NBD and State NBD, and Emirates NBD and State NBD, and Stat

This information is not for distribution to the general public but for intended recipients only and may not be published, circulated, reproduced or distributed in whole or part to any other person without the written consent of Emirates NBD Group. Where this information relates to the Fund or an investment product licenseed to be marketed, it is directed to persons authorised to invest in the Fund /investment product as applicable, and residing in jurisdictions where the Fund investment product is authorised for distribution or where no such authorised to invest in the Fund a rines as applicated investment product is authorised for investment product as intended and any potential loss opinishicated investors only who understand the risks involved in investment in the Fund arising in the Fund investment and any potential loss opinishicated investors only who understand the risks involved in investment in the Fund arising in the Fund investment and any potential loss of the fund any potential loss opinishicated investors only who understand the risks involved in investment and the income from it can fall as well as rise as the Fund investment products are subject to investment products and savel as a proxy for the future or likely performance of the Fund investment products are subject to investment risks, including the possible loss of the principal amount invested. The information contained herein does not have any regard to the specific investment objectives, financial situation or the particular needs of any person. Furthermore, the Fund contains specific geographical and asset class risks in the fund investment in the Fund are investment in the Fund and asset class risks. Including the possible loss of the principal amount invested. The information contains appeting contains specific geographical and asset class risks.

Past performance is not indicative of future performance. The value of investments and the income derived from them may go down as well as up and you may not receive back all the money which you invest.