Emirates Islamic Money Market Fund

Fact Sheet November 2024

Emirates NBD Asset Management



Details

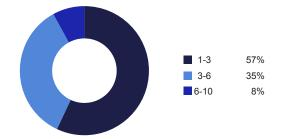
Manager	Emirates NBD Fund Managers (Jersey) Ltd
Investment Manager	Emirates NBD Asset Management Ltd regulated by the Dubai Financial Services Authority
Lead Manager	Bindu Stephen
Domicile	Jersey, Channel Islands
Fund Launch Date	14 April 2010
Current Fund Size	USD 573.30 million
Dealing Frequency	Daily

Life Company Codes

Utmost	EMGE
Hansard	MC135 / MC1352
Quilter International	97912 (USD)
Oman Insurance Company	H88
Salama	JE00B5T1J560
Zurich	3JUSD (Singles) 3LUSD (Regulars)

Key Metrics* Gross Yield 4.63% Weighted Average Maturity 89 days

Months to Maturity*



* Source: Emirates NBD Asset Management analysis as at 28th November 2024. All Shari'a compliant products and services are approved by the Shari'a Supervisory Board of Emirates NBD Asset Management Limited.

Contact Details

Email: assetmanagement@emiratesnbd.com Tel: +971 4 370 0022 Website: www.emiratesnbd.com/en/asset-management/

Investment Objective

The fund is a Shari'a compliant investment that aims to achieve a higher profit return than traditional Shari'a compliant bank deposits. The fund will primarily invest in a diversified portfolio of Shari'a compliant money market instruments such as Murabaha and Wakala, including collectives investing in such instruments. Assets will be diversified across a range of durations and liquidity terms in order to maximise potential for higher profit without unduly increasing volatility or impeding regular liquidity.

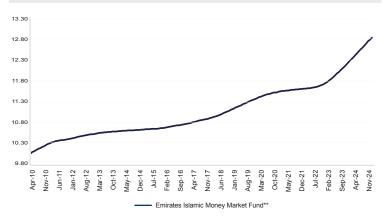
The fund is a sub fund of Emirates Funds Limited, a Shari'a compliant investment company registered with limited liability in Jersey, the Channel Islands. The fund will adhere to Shari'a law as advised by the Internal Shari'a Supervision Committee of Emirates NBD Asset Management Limited.

Team

With one of the longest track records in the MENA region, Emirates NBD Asset Management operates as an independent asset manager based in the DIFC and backed by Emirates NBD Group, a leading financial services brand in the MENAT region.

The Fund is managed by Bindu Stephen and assisted by Praveen Prasanthan who have over seventeen years of combined experience at Emirates NBD Asset Management. The Head of Fixed Income, Angad Rajpal has been in the industry for more than seventeen years and is assisted by a team that includes three CFA Charter Holders who provide counterparty and company analysis, as well as a dedicated risk management function. The risk management function reports independently to the Investment Committee which provides investment oversight.

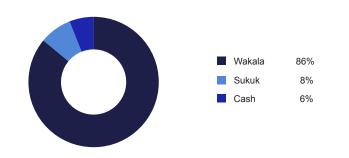
Performance



	1	3	Year	12	Since	CAGR	CAGR	Volatility
	Month	Months	to Date	Months	Inception	3 Years	5 Years	5 Years
Fund (USD Base Currency)"	0.35%	1.13%	4.55%	4.96%	28.71%	3.53%	2.55%	0.52%

** Emirates NBD Asset Management, I Share Class, bid to bid, terms with net income reinvested.

Asset Allocation*



Emirates Islamic Money Market Fund

Fact Sheet November 2024





Monthly Performance Data

	January	February	March	April	May	June	July	August	September	October	November	December	Total
2010	-	-	-	0.05%	0.25%	0.24%	0.25%	0.25%	0.25%	0.26%	0.24%	0.24%	2.05%
2011	0.25%	0.20%	0.20%	0.14%	0.15%	0.10%	0.08%	0.07%	0.07%	0.05%	0.08%	0.10%	1.49%
2012	0.10%	0.11%	0.12%	0.11%	0.10%	0.11%	0.10%	0.09%	0.08%	0.08%	0.08%	0.08%	1.16%
2013	0.08%	0.06%	0.08%	0.07%	0.02%	0.05%	0.04%	0.02%	0.04%	0.04%	0.04%	0.02%	0.64%
2014	0.04%	0.04%	0.04%	0.03%	0.02%	0.03%	0.02%	0.02%	0.02%	0.02%	0.03%	0.05%	0.37%
2015	0.04%	0.03%	0.04%	0.03%	0.02%	0.02%	0.03%	0.02%	0.02%	0.04%	0.08%	0.06%	0.45%
2016	0.07%	0.07%	0.12%	0.07%	0.09%	0.08%	0.08%	0.04%	0.04%	0.09%	0.09%	0.10%	0.96%
2017	0.12%	0.11%	0.13%	0.11%	0.12%	0.10%	0.11%	0.11%	0.10%	0.08%	0.12%	0.12%	1.32%
2018	0.14%	0.12%	0.12%	0.15%	0.17%	0.17%	0.24%	0.18%	0.20%	0.21%	0.20%	0.21%	2.14%
2019	0.22%	0.19%	0.18%	0.16%	0.24%	0.19%	0.21%	0.20%	0.20%	0.16%	0.19%	0.16%	2.35%
2020	0.20%	0.15%	0.15%	0.14%	0.14%	0.12%	0.10%	0.12%	0.09%	0.05%	0.09%	0.12%	1.49%
2021	0.07%	0.05%	0.06%	0.04%	0.04%	0.05%	0.05%	0.05%	0.04%	0.04%	0.05%	0.03%	0.58%
2022	0.05%	0.03%	0.04%	0.06%	0.07%	0.07%	0.09%	0.15%	0.17%	0.16%	0.25%	0.26%	1.40%
2023	0.36%	0.32%	0.35%	0.37%	0.38%	0.37%	0.38%	0.40%	0.37%	0.41%	0.44%	0.39%	4.63%
2024	0.45%	0.40%	0.43%	0.40%	0.42%	0.37%	0.45%	0.41%	0.42%	0.35%	0.35%		4.55%

Fund Codes and Fees

Share Class	NAV / Share (29.11.2024) [^]	Annual Management Fee	Entry Charge	ISIN	Bloomberg Code
A USD Acc	12.3626	0.50%	Up to 1%	JE00B5T1J560	EMISMMA JY
A GBP Acc	10.4828	0.50%	Up to 1%	JE00B5WFSQ97	EMIMMAG JY
A EUR Acc	10.1632	0.50%	Up to 1%	JE00B604LZ51	EMIMMAE JY
A SGD Acc	-	0.50%	Up to 1%	JE00B6TPKF25	EMIMMAS JY
E AED Acc	11.1127	0.50%	Up to 1%	JE00B5KXN372	EMISMME JY
S SAR Acc	-	0.50%	Up to 1%	JE00B5L0G160	EMISMMS JY
I USD Acc	12.8708	0.25%	Up to 1%	JE00B5VNNC57	EMISMMI JY
I USD Inc	10.0013	0.25%	Up to 1%	JE00BMHLV395	EMIMUDI JY
I GBP Acc	-	0.25%	Up to 1%	JE00B5SWDL45	EMIMMIG JY
I EUR Acc	-	0.25%	Up to 1%	JE00B6TPR287	EMIMMIE JY
EI AED Acc	12.6396	0.25%	Up to 1%	JE00B5W2ZM52	EISMMEI JY
EI AED Inc	10.0010	0.25%	Up to 1%	JE00BMHLV403	EMIMFEI JY
SI SAR Acc	-	0.25%	Up to 1%	JE00B5W41P64	EMISMMG JY
DEWS USD	10.6675	1.43%	-	JE00BK6JPT49	EIMDEWS JY

^ Pricing date as at 28.11.2024.

Emirates NBD Fund Managers (Jersey) Limited, Emirates Funds Limited, Emirates Portfolio Management PCC and all their underlying sub funds, domiciled in Jersey, are regulated by the Jersey Financial Services Commission.

The information and opinions expressed herein are made in good faith and are based on sources believed to be reliable but no representation or warranty, express or implied, is made as to their accuracy, completeness or correctness. These opinions are not intended to serve as authoritative investment advice and should not be used in substitution for the exercise of own judgment. This information, including any expression of opinion, has been obtained from or is based upon sources believed to be reliable, and is believed to be fair and not misleading. Any opinion or estimate contained in this material is subject to change without notice. Neither Emirates NBD Fund Managers (Jersey) Limited, Emirates Islamic PJSC, Emirates NBD Bank PJSC (Emirates NBD Asset MAsagement Limited (Temirates NBD AM) together. The information, nor other was optimized on any way (including by nedigineore) for errors in, or orisions form the intention or warranty, expression as optimized by the Dubai Financia SNBO Asset Masagement Limited (Temirates NBD AM) together. The intention or warranty, expression of opinion, has been obtained from or is based upon sources believed to be reliable, and is believed to be fair and not misleading. Any opinion or estimate to any of its directors or employees give any representation or warranty, excursory or completeness of the information, nor other was used to misleading. The average mark representation or warranty way (including by nedigineore) for errors in, or orisions form the information. For other was avect pair responsibility arising in any way (including the provide for information and illustration purposes only. It does not constitute a solicitation, recommendation or orfer to buy or sell any specific investment product or subsorbe to any specific investment management or advisory service. Prospectic and Supplement, as applicable, as well as seek separate, independent financial advice if required prior to making an investment in the Fund to assess the suitability. Jawfulness and risks involved.

This information is not for distribution to the general public but for intended recipients only and may not be published, circulated, reproduced or distributed in whole or part to any other person without the written consent of Emirates NBD Group. Where this information relates to the Fund or an investment product is applicable, and residing in jurisdictions where the Fund investment product is authorised to invest in the Fund investment product is applicable, and residing in jurisdictions where the Fund investment product is authorised for distribution or where on such authorised for distribution or where no such authorised in yearing of products in the Fund investment product is applicable, and residing in jurisdictions where the Fund investment product is authorised for distribution or where on such authorised for distribution or where no such authorised for distribution or where no such authorised for sitch full condition is predired. Prospective investment product may not be guaranteed and historical performances are not indicative of the future or likely performance and should not be construed as being indicative of or otherwise used as a proxy for the future or likely performance and should not be construed as being indicative of or otherwise used as a proxy for the future or likely performance and should not be construed as being indicative of or otherwise used as a proxy for the future or likely performance and should not be construed as being indicative of or otherwise used as a proxy for the future or likely performance and should not be construed as a being indicative of the principal amount investend. The information contained herein does not have any regard to the specific newstrement objectives, financial situation or the particular needs of any person. Furthermore, the Fund contains specific geographical and asset class risks, whereby it might be difficult for an investored in used in information about performance. All data contained above is source: Emirates NBD Asid to bid with net income rein

Past performance is not indicative of future performance. The value of investments and the income derived from them may go down as well as up and you may not receive back all the money which you invest

For a full outline on applicable fees, please refer to the Fund's prospectus, supplement or term sheet.