Emirates Islamic Money Market Fund





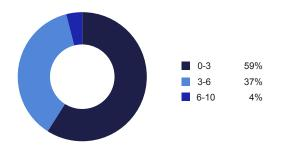


Details	
Manager	Emirates NBD Fund Managers (Jersey) Ltd
Investment Manager	Emirates NBD Asset Management Ltd regulated by the Dubai Financial Services Authority
Lead Manager	Bindu Stephen
Domicile	Jersey, Channel Islands
Fund Launch Date	14 April 2010
Current Fund Size	USD 562.42 million
Dealing Frequency	Daily
Dividend Frequency	Monthly

Life Company Codes						
Utmost	EMGE					
Hansard	MC135 / MC1352					
Quilter International	97912 (USD)					
Oman Insurance Company	H88					
Salama	JE00B5T1J560					
Zurich	3JUSD (Singles) 3LUSD (Regulars)					

Key Metrics*	
Gross Yield	4.48%
Weighted Average Maturity	77 days

Months to Maturity*



^{*} Source: Emirates NBD Asset Management analysis as at 28th February 2025. All Shari'a compliant products and services are approved by the Shari'a Supervisory Board of Emirates NBD Asset Management Limited.

Contact Details

Email: assetmanagement@emiratesnbd.com

Tel: +971 4 370 0022

Website: www.emiratesnbd.com/en/asset-management/

Investment Objective

The Fund is a Shari'a compliant investment that aims to achieve a higher profit return than traditional Shari'a compliant bank deposits. The Fund will primarily invest in a diversified portfolio of Shari'a compliant money market instruments such as Murabaha and Wakala, including collectives investing in such instruments. Assets will be diversified across a range of durations and liquidity terms in order to maximise potential for higher profit without unduly increasing volatility or impeding regular liquidity.

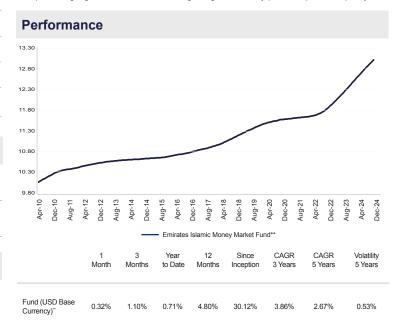
The Fund is a sub fund of Emirates Funds Limited, a Shari'a compliant investment company registered with limited liability in Jersey, the Channel Islands. The Fund will adhere to Shari'a law as advised by the Internal Shari'a Supervision Committee of Emirates NBD Asset Management Limited.

Monthly Commentary

February carried mixed headlines on economic activity as Tier 1 data points and surveybased indicators for January underscored, deteriorating sentiment across businesses and consumers while President Trump's hawkish rhetoric on trade kept markets on edge for any implications on inflation and Fed's reaction function.

Strong double digit loan growth is seen in both the KSA and UAE banks while loan growth guidance for FY2025E continues to be strong between high single digit to mid teens. Despite sound profitability of Saudi banks, funding pressure will persist with high reliance on wholesale funding and expensive term deposits. The Dow Jones Sukuk Total Return Index posted gains of 1.12% for the month.

Emirates Islamic Money Market Fund delivered a return of 0.32% in February 2025 and 1 year return of 4.80%. The high yielding short dated Sukuks and Certificate of Deposits in addition to the SAR denominated deposits, contributed to Fund performance. We continue to maintain the strategy of placing long dated AED and SAR wakalas to lock in the prevailing high rates, while maintaining a regular maturity profile to provide liquidity.

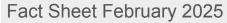


^{**} Emirates NBD Asset Management, I Share Class, bid to bid, terms with net income reinvested.

Asset Allocation*



Emirates Islamic Money Market Fund







Month	nly Perfor	rmance [Data										
	January	February	March	April	May	June	July	August	September	October	November	December	Total
2010	-	-	-	0.05%	0.25%	0.24%	0.25%	0.25%	0.25%	0.26%	0.24%	0.24%	2.05%
2011	0.25%	0.20%	0.20%	0.14%	0.15%	0.10%	0.08%	0.07%	0.07%	0.05%	0.08%	0.10%	1.49%
2012	0.10%	0.11%	0.12%	0.11%	0.10%	0.11%	0.10%	0.09%	0.08%	0.08%	0.08%	0.08%	1.16%
2013	0.08%	0.06%	0.08%	0.07%	0.02%	0.05%	0.04%	0.02%	0.04%	0.04%	0.04%	0.02%	0.64%
2014	0.04%	0.04%	0.04%	0.03%	0.02%	0.03%	0.02%	0.02%	0.02%	0.02%	0.03%	0.05%	0.37%
2015	0.04%	0.03%	0.04%	0.03%	0.02%	0.02%	0.03%	0.02%	0.02%	0.04%	0.08%	0.06%	0.45%
2016	0.07%	0.07%	0.12%	0.07%	0.09%	0.08%	0.08%	0.04%	0.04%	0.09%	0.09%	0.10%	0.96%
2017	0.12%	0.11%	0.13%	0.11%	0.12%	0.10%	0.11%	0.11%	0.10%	0.08%	0.12%	0.12%	1.32%
2018	0.14%	0.12%	0.12%	0.15%	0.17%	0.17%	0.24%	0.18%	0.20%	0.21%	0.20%	0.21%	2.14%
2019	0.22%	0.19%	0.18%	0.16%	0.24%	0.19%	0.21%	0.20%	0.20%	0.16%	0.19%	0.16%	2.35%
2020	0.20%	0.15%	0.15%	0.14%	0.14%	0.12%	0.10%	0.12%	0.09%	0.05%	0.09%	0.12%	1.49%
2021	0.07%	0.05%	0.06%	0.04%	0.04%	0.05%	0.05%	0.05%	0.04%	0.04%	0.05%	0.03%	0.58%
2022	0.05%	0.03%	0.04%	0.06%	0.07%	0.07%	0.09%	0.15%	0.17%	0.16%	0.25%	0.26%	1.40%
2023	0.36%	0.32%	0.35%	0.37%	0.38%	0.37%	0.38%	0.40%	0.37%	0.41%	0.44%	0.39%	4.63%
2024	0.45%	0.40%	0.43%	0.40%	0.42%	0.37%	0.45%	0.41%	0.42%	0.35%	0.35%	0.38%	4.95%
2025	0.39%	0.32%											0.71%

Fund Codes and Fees								
Share Class	NAV / Share (28.02.2025)^	Annual Management Fee	Entry Charge	ISIN	Bloomberg Code			
A USD Acc	12.4905	0.50%	Up to 1%	JE00B5T1J560	EMISMMA JY			
A GBP Acc	10.5882	0.50%	Up to 1%	JE00B5WFSQ97	EMIMMAG JY			
A EUR Acc	10.2266	0.50%	Up to 1%	JE00B604LZ51	EMIMMAE JY			
A SGD Acc	-	0.50%	Up to 1%	JE00B6TPKF25	EMIMMAS JY			
E AED Acc	11.2265	0.50%	Up to 1%	JE00B5KXN372	EMISMME JY			
S SAR Acc	-	0.50%	Up to 1%	JE00B5L0G160	EMISMMS JY			
I USD Acc	13.0119	0.25%	Up to 1%	JE00B5VNNC57	EMISMMI JY			
I USD Inc	10.0008	0.25%	Up to 1%	JE00BMHLV395	EMIMUDI JY			
I GBP Acc	-	0.25%	Up to 1%	JE00B5SWDL45	EMIMMIG JY			
I EUR Acc	-	0.25%	Up to 1%	JE00B6TPR287	EMIMMIE JY			
EI AED Acc	12.7771	0.25%	Up to 1%	JE00B5W2ZM52	EISMMEI JY			
El AED Inc	10.0008	0.25%	Up to 1%	JE00BMHLV403	EMIMFEI JY			
SI SAR Acc	-	0.25%	Up to 1%	JE00B5W41P64	EMISMMG JY			
DEWS USD	10.7529	1.43%	-	JE00BK6JPT49	EIMDEWS JY			

[^] Pricing date as at 27.02.2025.

Emirates NBD Fund Managers (Jersey) Limited, Emirates Funds Limited, Emirates Portfolio Management PCC and all their underlying sub funds, domiciled in Jersey, are regulated by the Jersey Financial Services Commission.

The information and opinions expressed herein are made in good faith and are based on sources believed to be reliable but no representation or warranty, express or implied, is made as to their accuracy, completeness or correctness. These opinions are not intended to serve as authoritative investment advice and should not be used in substitution for the exercise of own judgment. This information, including any expression of opinion, has been obtained from or is based upon sources believed to be reliable, and is believed to be fair and not misleading. Any opinion or estimate contained in this material is subject to change without notice. Neither Emirates NBD Fund Managers (Jersey) Limited, Emirates Islamic PLSC, Emirates NBD Bank PJSC (Emirates NBD Asset Management Limited ("Emirates NBD Mar") together "Emirates NBD Mar" of the directions or employees give any representation or warranty as to the reliability, accuracy or completeness of the intended by the Dubai Financial Services Authority (DFSA") and can directly engage with Professional Clients only, as defined by the DFSA. For further details of the investment products available from the Emirates NBD Group please contact your local Emirates NBD Bank PJSC (Emirates Islamic PJSC branch. This document is provided for information and illustration purposes only. It does not constitute a solicitation, recommendation or offer to buy or sell any specific investment product or subscribe to any specific investment management or advisory service. Prospectus and Supplement, as applicable, as well as seek separate, independent financial advice if required prior to making an investment in the Fund to assess the suitability, lawfulness and risks involved. Emirates NBD Group will not be held liable for actions taken, or not taken, or not taken, as a result of the publication of this document.

This information is not for distribution to the general public but for intended recipients only and may not be published, circulated, reproduced or distributed in whole or part to any other person without the written consent of Emirates NBD Group. Where this information relates to the Fund or an investment product licensed to be marketed, it is directed to persons authorised to invest in the Fund/ investment product as applicable, and residing in jurisdictions where the Fund/ investment product is authorised for distribution or where no such authorisation is required. Prospective investors should be aware that investment in the Fund carries a significant degree of risk. The Fund/ investment product are not investment product and can withstand any potential loss there from. The Fund/ investment product may not be quaranteed and historical performances or the Fund/ investment product and can withstand any potential loss there from. The Fund/ investment product may not be quaranteed and historical performances of the Fund/ investment product and can withstand any potential loss there from. The Fund/ investment and the income from it can fall as well as rise as the Fund/ investment products are subject to investment and the income from it can fall as well as rise as the Fund/ investment products are subject to investment rises, including the possible loss of the principal amount invested. The information contained herein does not have any regard to the specific investment objectives, financial studion or the particular needs of any person. Fundo, or to obtain information about or contains specific geographical and assect lasser risks, including the possible loss of the principal amount invested. The information contained herein does not have any regard to the specific investment objectives, financial studion or the possible of any person. Fundo, or to obtain information about or contains specific geographical and assect lasser risks, including the possible loss of the principal amount invested. The information cont